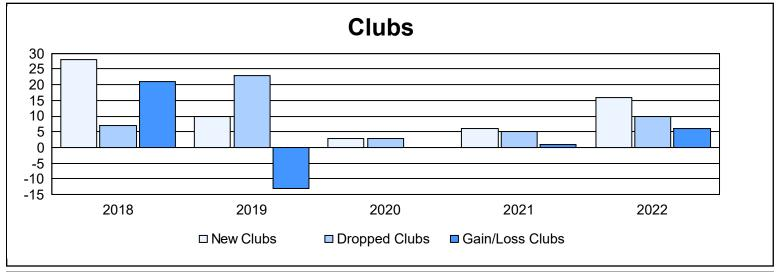
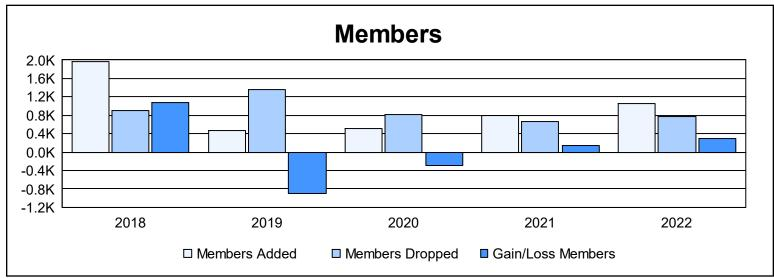
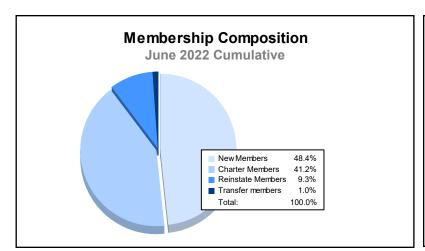
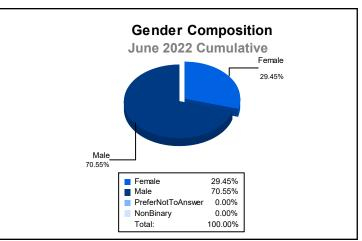
District 3234H2 As of June 2022 Cumulative

Year	Clubs	Dropped Clubs	Gain/ Loss Clubs	New Members	Charter Members	Reinstate Members	Transfer Members	Total Member Added	Total Members Dropped	Gain/ Loss Members
2017-2018	28	7	21	1,067	700	188	16	1,971	892	1,079
2018-2019	10	23	-13	153	277	24	8	462	1,356	-894
2019-2020	3	3	0	225	150	45	90	510	811	-301
2020-2021	6	5	1	433	225	103	34	795	654	141
2021-2022	16	10	6	511	435	98	11	1,055	762	293
Average	13	10	3	478	357	92	32	959	895	64









MBR0065 Page 2 of 2 1/10/2023 2:32:52AM